


OUR SHREDDERS OF THE ARJES COMPACT CLASS





PRODUCT LINE IMPAKTOR

In the IMPAKTOR class, mainly contractors in the construction and demolition industry will find an extremely compact, flexible and robust shredder with the best price-performance ratio in the industry. However, plant operators wanting to enrich their business with a compact shredder are also well represented in this segment. The mobile shredder is characterised by its unique track system and hook lift combination, a revolutionary shaft quick-change system, an innovative SCU control system and a shaft design that continuously expands the machine's range of applications.

The stationary electric version of the double-shaft shredder is convincing in particularly difficult areas of application due to its high efficiency and low maintenance costs. The two shredder components, shredding unit and control unit, can easily be integrated into existing recycling plants or used as an invidual machine.

In addition to numerous possible uses for construction and demolition waste, both the mobile and stationary shredders are suitable for processing concrete and wooden railway sleepers, roots, waste wood, tyres, domestic and comercial waste and other materials.



IMPAKTOR 250 evo | The highlights of the mobile compact class in detail



WATER SPRINKLER

Included!

Reduction of dust in the feeding area and at the discharge belt



SHREDDING UNIT

Large-volume hopper and double shaft system with **quick-change cassette**





SCU-CONTROL SYSTEM

Including new **remote control** with extended features to control the entire machine

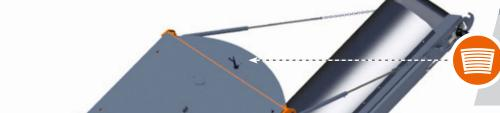


TRACK SYSTEM

Included!

Guaranteed high mobility on uneven surfaces





GRILLE

High air suction volume and optimal accessibility of the engine for service, maintenance and cleaning



COMPACT SCREEN

Optional!

Easy separation of the material flow into two fractions (adjustable screen size)



MAGNET

Included!

Strong permanent magnet for effective FE separation **including discharge container**


POWERED BY

VOLVO
PENTA



DRIVE

Powerful **VOLVO PENTA** diesel engine for low fuel consumption and maximum efficiency




TECHNICAL DATA

DIMENSIONS	
Version	Track system and hook lift
Length (mm)	7.700 / 7.300 (Transport)
Width (mm)	2.300 / 2.300 (Transport)
Height (mm)	3.900 / 2.550 (Transport)
Total weight (kg)	13.400

DRIVE	EU	US	ROW*
Engine (Volvo Penta)	TAD 581 VE	TAD 572 VE	TAD 551 VE
Emission standard	EU Stage V	EPA Tier 4f	Stage 3A
Power (kW / HP)	129/175	160/220	129/175
Fuel capacity (I)	360		
Gearbox	Bonfiglioli		

DISCHARGE BELT	
Discharge height (mm)	3.200
Width (mm)	800
Included	Over-belt magnet, discharge container and water sprinkler system

SHREDDING UNIT	
Hopper volume (m³)	2,25
Shaft length (mm)	1.500
Shaft diameter (mm)	680
Weight (kg / cassette)	1.800
Rotation speed (rpm)	11-35





Reduced transport and working height

Due to the reduced transport height to approx. 255 cm, sea container collections are possible without dismantling the hopper walls and the maximum loading height for trucks is generally not exceeded.



Revised quick-change cassette

The improved quick-change cassette ensures a significantly longer operating time as the pressure during the crushing process is no longer exerted on the fastening bolts, but on the entire machine.



Manually insertable waveform plates

By inserting or removing the plates, the gap width may be modified and thus the final grain size adjusted. In case of worn cutting blades, the plate can be rotated and reinserted several times.

*Rest of the world (country-specific requirements)

IMPAKTOR 250 e-pu The highlights of the stationary compact class in detail



TECHNICAL DATA

DIMENSIONS	
Version	Stationary
Shredding Unit	
Length (mm)	3.300
Width (mm)	2.300
Height (mm)	3.200
Control Unit	
Length (mm)	2.600
Width (mm)	1.600
Height (mm)	2.700
Total weight (kg)	approx 15.000
DRIVE	
Engine	Electric
Power (kW)	160
Gearbox	Bonfiglioli
SHREDDING UNIT	
Hopper volume (m³)	2,25
Shaft length (mm)	1.500
Shaft diameter (mm)	680
Weight (kg / cassette)	2.000
Rotation speed (rpm)	11 – 35





Separate drive and control unit

Due to separate placement of the shredding and control unit (max 8 meters in between) there is significant less vibration on the control system. Additionally, dust and dirt are reduced.



Quick change system for tool shafts

Easy installation and quick removal of shafts, for easier maintenance, refurbishment and changing of shaft type, which increases productivity.



Mechanically adjustable side combs

The side combs can be opened or closed, depending on material and customer requirements; decreasing the output size or increasing the throughput rate.





ARJES GmbH

Werksplatz 1 D-36433 Leimbach

4 +49 (3695) 85 855-0

+49 (3695) 85 855-14

■ info@arjes.de

www.arjes.de



- 1 Best price-performance ratio in its class incl. standard attachments* (e.g. water sprinkler system, magnet etc.)
- Largest range of applications

 Processing of many types of material with the thoughest requirements
 (such as c&d debris, concrete, tyres, waste wood, household and industrial waste, etc.)
- Revolutionary shaft quick-change system
 Shortens maintenance times, refurbishment and changing different shaft types for uninterrupted operation
- 4 Maximum mobility in every situation

 Track system* and hooklift / multilift included as standard
- Innovative SCU plug-and-play control

 Predefined shredding programs that control rotation and speed of shafts for user-friendly operability

al dealer 🕺 📗

*only available for mobile machines